







PERRIN&ROWE® ROUGH AND CONCRETE/SECOND FLOOR INSTALLATION BOX

U.3440R

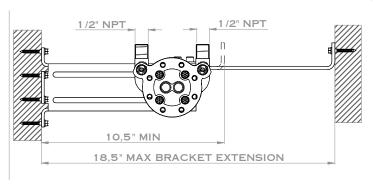
FEATURES COLORS/FINISHES WARRANTY

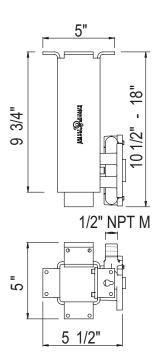
- Rough only to the U.3990 Hoxton single post tub filler and the U.3440 Holborn single post tub filler
- Included with mounting box that can be adapted for second floor installation.
- Length is adjustable to mount between stude 12" and 24" apart. Not meant for concrete installations
- 1/2" NPT male inlets
- Mudguard included with minimum and maximum measurements
- Outlet caps for installation of the rough prior to trim installation
- Stops included for servicing. Unique feature allows servicing or installation of the tub filler without turning off the supply of water to the house.

· Rough only

Limited Lifetime



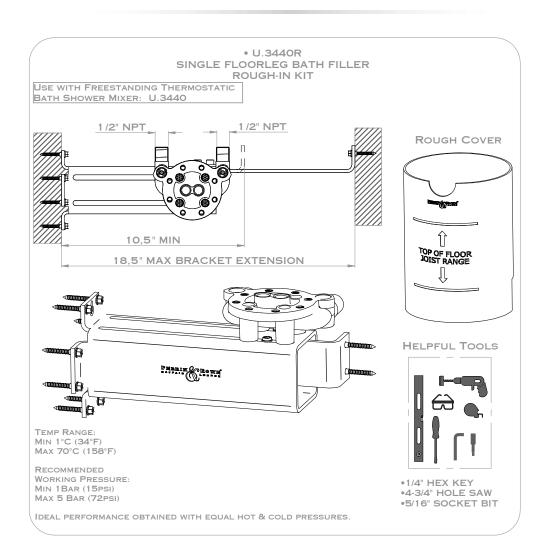








THE HOXTON BATHROOM COLLECTION INSTALLATION & USER GUIDE







THE HOXTON BATHROOM COLLECTION INSTALLATION & USER GUIDE

CONGRATULATIONS ON THE PURCHASE OF YOUR PERRIN AND ROWE BATHROOM PRODUCT. CORRECTLY INSTALLED AND WITH SENSIBLE CARE, THIS PRODUCT WILL GIVE YOU MANY YEARS OF TROUBLE FREE SERVICE.

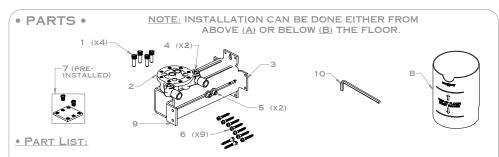
IMPORTANT INFORMATION

BEFORE YOU PROCEED... WE RECOMMEND YOU ENGAGE THE SERVICES OF A REGISTERED PLUMBER TO INSTALL THIS PRODUCT.

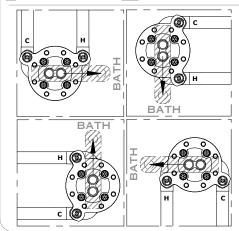
PERRIN & ROWE TAPS REQUIRE A MAXIMUM INLET PRESSURE SUPPLY OF 500 KPA (72PSI). FOR INSTALLATIONS WHERE THE INLET WATER SUPPLY PRESSURE IS EVER ABOVE 500KPA, PRESSURE-LIMITING VALVES <u>MUST</u> BE INSTALLED PRIOR TO THIS TAP. IT IS ESSENTIAL THAT THE INFORMATION CONTAINED HEREIN IS CAREFULLY READ AND UNDERSTOOD PRIOR TO INSTALLING AND OPERATING THIS TAP.

PREPARATION CHECK BOX FOR INSTALLER

FLUSH THE PLUMBING SYSTEM BEFORE	ONCE UNPACKED, ENSURE ALL PARTS ARE
INSTALLING THE BATHROOM PRODUCT.	PRESENT - SEE BELOW PARTS LIST.



1. MANIFOLD BOLTS (X4) 2. MANIFOLD ASSEMBLY (1/2 "NPT) 3. MANIFOLD MOUNTING BRACKETS 4. MANIFOLD STOPS (X2) 5. EXTENSION ARM BOLTS (X2) 6. MOUNTING BRACKET SCREWS (X9) 7. MANIFOLD MOUNTING PLATE & SCREWS (X2) 8. ROUGH COVER 9. EXTENSION ARMS 10. 1/4" ALLEN KEY



IMPORTANT

- BEFORE INSTALLING THE ROUGH-IN KIT DETERMINE THE POSITION OF BATH/TUB IN RELATION TO THE POSITION OF THE BATH SPOUT OVER THE BATH TUB. SEE IMAGE ON LEFT FOR SPOUT POSITION & HOT/COLD PIPEWORK LAYOUT LOCATION INTO MANIFOLD ASSEMBLY.
- IMPORTANT ENSURE THE HOT/COLD INLETS ARE POSITIONED ACCORDINGLY INTO MANIFOLD. THIS ENSURES HOT/COLD WATER IS MIXED CORRECTLY IN ACCORDANCE TO LEVER MOVEMENT.





THE HOXTON BATHROOM COLLECTION INSTALLATION & USER GUIDE

CONGRATULATIONS ON THE PURCHASE OF YOUR PERRIN AND ROWE BATHROOM PRODUCT. CORRECTLY INSTALLED AND WITH SENSIBLE CARE, THIS PRODUCT WILL GIVE YOU MANY YEARS OF TROUBLE FREE SERVICE.

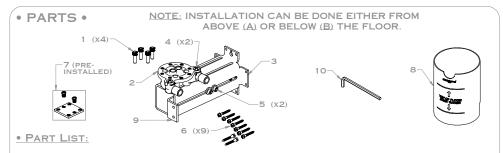
IMPORTANT INFORMATION

BEFORE YOU PROCEED... WE RECOMMEND YOU ENGAGE THE SERVICES OF A REGISTERED PLUMBER TO INSTALL THIS PRODUCT.

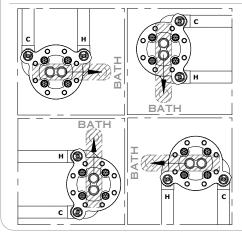
PERRIN & ROWE TAPS REQUIRE A MAXIMUM INLET PRESSURE SUPPLY OF 500 KPA (72PSI). FOR INSTALLATIONS WHERE THE INLET WATER SUPPLY PRESSURE IS EVER ABOVE 500KPA, PRESSURE-LIMITING VALVES MUST BE INSTALLED PRIOR TO THIS TAP. IT IS ESSENTIAL THAT THE INFORMATION CONTAINED HEREIN IS CAREFULLY READ AND UNDERSTOOD PRIOR TO INSTALLING AND OPERATING THIS TAP.

• PREPARATION CHECK BOX FOR INSTALLER •

FLUSH THE PLUMBING SYSTEM BEFORE	ONCE UNPACKED,	ENSURE ALL	PARTS	ARE
INSTALLING THE BATHROOM PRODUCT.	PRESENT - SEE BEL	OW PARTS I	IST.	



1. MANIFOLD BOLTS (X4)2. MANIFOLD ASSEMBLY (1/2 "NPT)3. MANIFOLD MOUNTINGBRACKETS4. MANIFOLD STOPS (X2)5. EXTENSION ARM BOLTS (X2)6. MOUNTINGBRACKET SCREWS (X9)7. MANIFOLD MOUNTING PLATE & SCREWS (X2)8. ROUGH COVER9. EXTENSION ARMS10. 1/4" ALLEN KEY

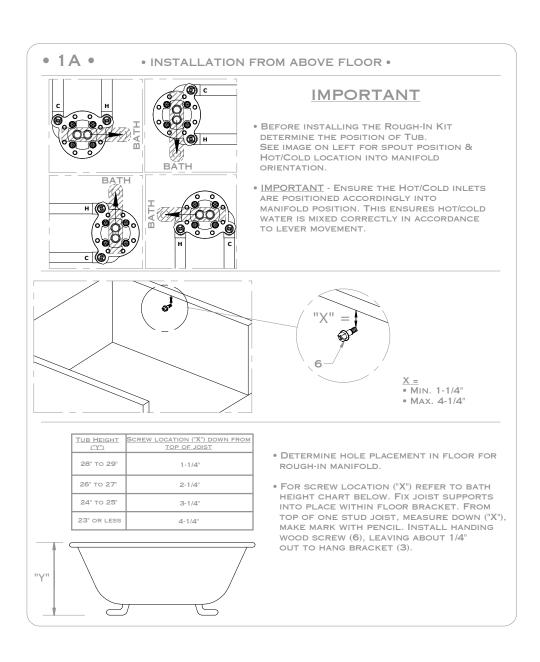


IMPORTANT

- BEFORE INSTALLING THE ROUGH-IN KIT DETERMINE THE POSITION OF BATH/TUB IN RELATION TO THE POSITION OF THE BATH SPOUT OVER THE BATH TUB. SEE IMAGE ON LEFT FOR SPOUT POSITION & HOT/COLD PIPEWORK LAYOUT LOCATION INTO MANIFOLD ASSEMBLY.
- IMPORTANT ENSURE THE HOT/COLD INLETS ARE POSITIONED ACCORDINGLY INTO MANIFOLD. THIS ENSURES HOT/COLD WATER IS MIXED CORRECTLY IN ACCORDANCE TO LEVER MOVEMENT.



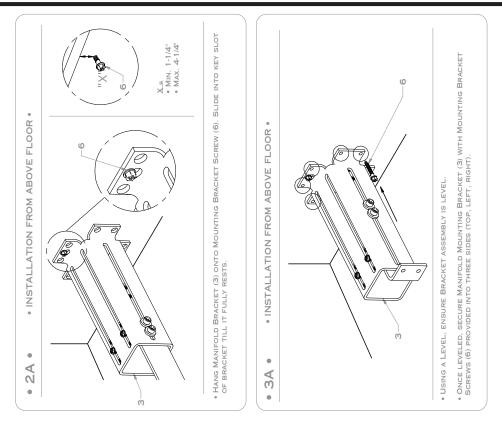


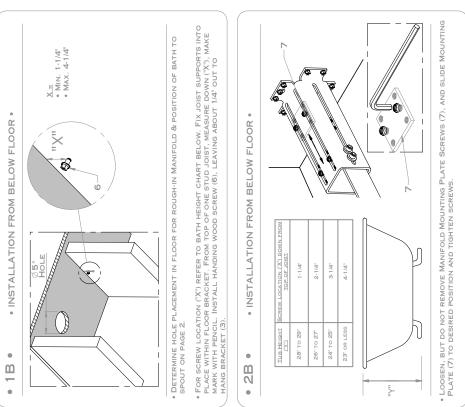




houseofrohl.com

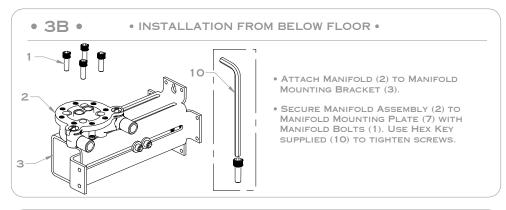


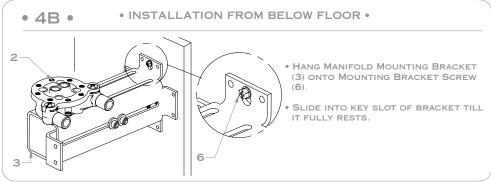








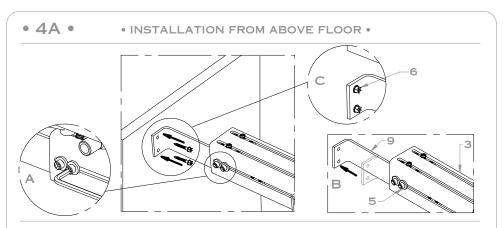




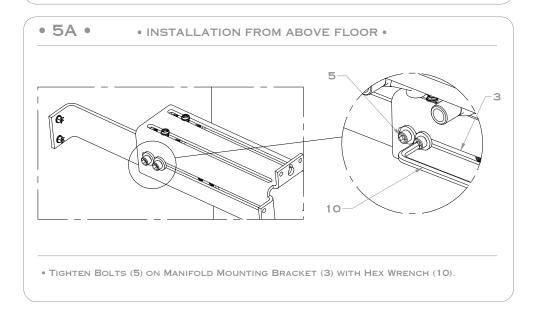






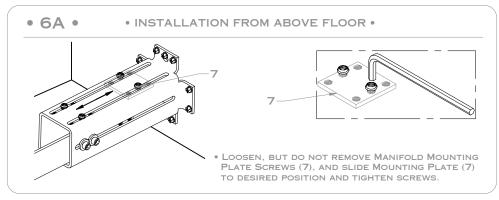


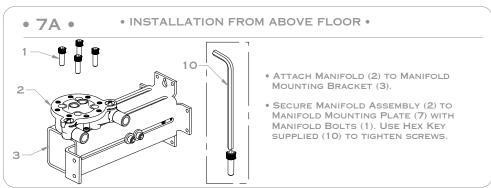
- A LOOSEN EXTENSION ARM BOLTS (5) ON MANIFOLD MOUNTING BRACKET (3) INSIDE JOISTS.
- B RELOCATE EXTENSION ARM BOLTS (5) TO REAR OF EXTENSION ARM (9) IF REQUIRED.
- C SECURE EXTENSION ARM (9) WITH TWO MOUNTING BRACKET SCREWS (6).

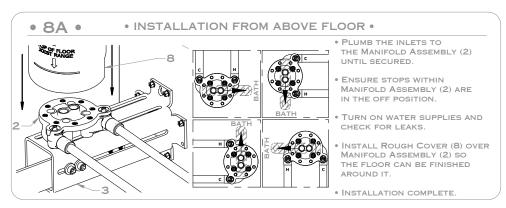










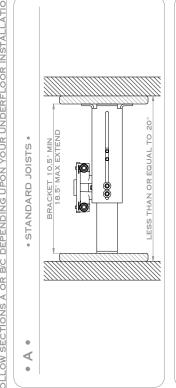


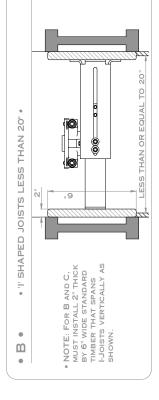


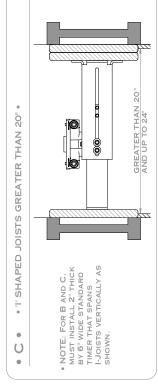
houseofrohl.com

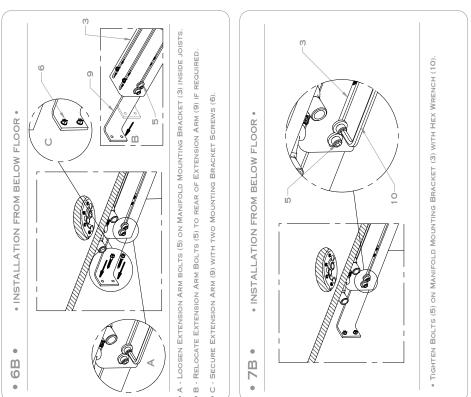








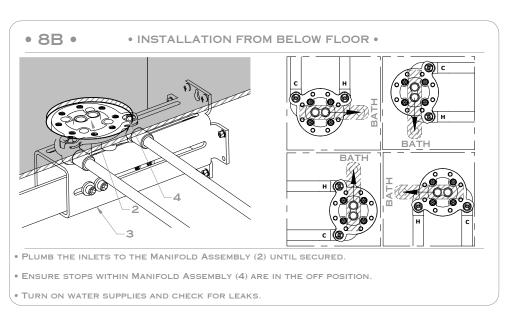


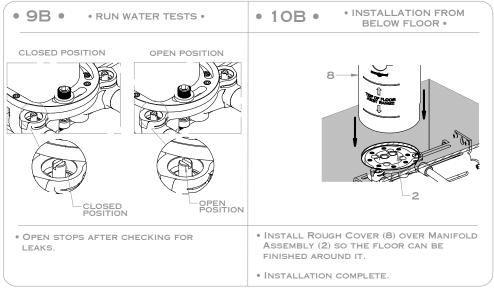
















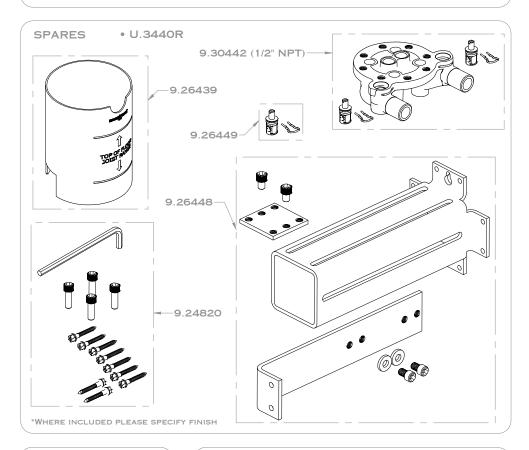
ROHL WARRANTY POLICY

ALL PRODUCTS SUPPLIED BY ROHL CARRY WARRANTIES AGAINST MANUFACTURING DEFECTS.

PERRIN & ROWE PRODUCTS CARRY A LIMITED LIFETIME WARRANTY.

ROHL LLC WILL PROVIDE FREE OF CHARGE, AS ITS OPTIONS, REPLACEMENT PART(S) OR PRODUCT (OR A COMPARABLE ALTERNATIVE PRODUCT) TO REPLACE THOSE WHICH HAVE PROVEN DEFECTIVE IN MATERIALS OR

FOR FULL ROHL LLC WARRANTY PLEASE CONTACT ROHL OR VISIT WWW.ROHLHOME.COM



SPARE PARTS & SERVICE ntic Luxury for Kitchen and Bath 3 PARKER IRVINE CA 92618 (714) 557-1933

WWW.ROHLHOME.COM

PERRIN & ROWE PRODUCTS ARE MANUFACTURED IN ENGLAND USING QUALITY MATERIALS, THE LATEST TECHNOLOGY AND BUILT TO THE HIGHEST STANDARDS.

WE WOULD LIKE TO THANK YOU FOR PURCHASING THIS PERRIN & ROWE PRODUCT AND INVITE YOU TO VIEW THE COMPREHENSIVE RANGE OF PERRIN & ROWE TAPWARE, SHOWER FITTINGS, BATHROOM ACCESSORIES, SOAP DISPENSERS AND BATHROOMWARE.

PLEASE CONTACT US TO RECEIVE OUR LATEST PRODUCT CATALOGUES OR VIEW THEM ONLINE AT WWW.ROHLHOME.COM

9003440RU ISSUE 1